


High-Spanning Glazing System **Technical Guide**






High-Span Glazing Solution

Alukap®-SS self-support system has been designed to combine exceptional strength pleasing finish.

The simplicity of Alukap®-SS reduces installation time without reducing the quality of the finished product. Manufactured almost entirely from aluminium extrusion the Alukap®-SS system provides an integrated low-weight high-strength structure.

Alukap®-SS accommodates Axiome® multiwall sheet in almost any thickness including 6mm, the high strength design of Alukap®-SS is perfectly suited to single glass and double glazed glass units options of almost any thickness.



Common uses:

- ✓ Decking and Veranda Covers
- √ Covered Walkways
- √ Carports
- √ Shelters
- ✓ Play Area Covers
- ✓ Conservatories
- √ Swimming Pools
- √ Lean To's

Qualities:

- ✓ Excellent Spanning Capabilities
- ✓ No need for Timber Rafters
- √ Fast to Install
- ✓ All Powder-Coated Aluminium for Longevity
- ✓ Maintenance Free
- √ Suited to Single Glass, Double Glazed Units and Axiome® Multiwall










Alukap®-SS: Low Profile Bar

The Alukap°-SS Low Profile glazing bar system offers a spanning range of between three and four meters depending on chosen loading ratings and choice of glazing material. This is ideal for shorter spans, and also areas where a centre purlin is provided to break the overall span, and provides a perfect solution where project budgets are limited.

This Alukap®-SS Low Profile bar is suited to almost any glass or Axiome® multiwall thickness.

Length	Alukap®-SS Low-Profile Bar	Code
2.0m	Alukap®-SS Low Profile Bar - Brown	AKSS217B
2.0m	Alukap®-SS Low Profile Bar - PC	AKSS217P
2.0m	Alukap®-SS Low Profile Bar - White	AKSS217W
2.4m	Alukap®-SS Low Profile Bar - Brown	AKSS218B
2.4m	Alukap®-SS Low Profile Bar - PC	AKSS218P
2.4m	Alukap®-SS Low Profile Bar - White	AKSS218W
3.0m	Alukap®-SS Low Profile Bar - Brown	AKSS220B
3.0m	Alukap®-SS Low Profile Bar - PC	AKSS220P
3.0m	Alukap®-SS Low Profile Bar - White	AKSS220W
4.8m	Alukap®-SS Low Profile Bar - Brown	AKSS224B
4.8m	Alukap®-SS Low Profile Bar - PC	AKSS224P
4.8m	Alukap®-SS Low Profile Barr - White	AKSS224W
6.0m	Alukap®-SS Low Profile Bar - Brown	AKSS226B
6.0m	Alukap®-SS Low Profile Bar - PC	AKSS226P
6.0m	Alukap®-SS Low Profile Bar - White	AKSS226W



Alukap®-SS: Low Profile Wall Bar

The Alukap®-SS Low Profile Wall Bar provides a perfect finish where the glazing abuts a rising wall. The integral upstand provides an excellent waterproof connection for lead flashing or flash band to drop down over. This also reduces installation time on site and provides a lasting leak-proof solution.

Length	Alukap®-SS Low-Profile Wall Bar	Code
2.0m	Alukap®-SS Low Profile Wall Bar - Brown	AKSS307B
2.0m	Alukap®-SS Low Profile Wall Bar - PC	AKSS307P
2.0m	Alukap®-SS Low Profile Wall Bar - White	AKSS307W
2.4m	Alukap®-SS Low Profile Wall Bar - Brown	AKSS308B
2.4m	Alukap®-SS Low Profile Wall Bar - PC	AKSS308P
2.4m	Alukap®-SS Low Profile Wall Bar - White	AKSS308W
3.0m	Alukap®-SS Low Profile Wall Bar - Brown	AKSS310B
3.0m	Alukap®-SS Low Profile Wall Bar - PC	AKSS310P
3.0m	Alukap®-SS Low Profile Wall Bar - White	AKSS310W
4.8m	Alukap®-SS Low Profile Wall Bar - Brown	AKSS314B
4.8m	Alukap®-SS Low Profile Wall Bar - PC	AKSS314P
4.8m	Alukap®-SS Low Profile Wall Bar - White	AKSS314W
6.0m	Alukap®-SS Low Profile Wall Bar - Brown	AKSS316B
6.0m	Alukap®-SS Low Profile Wall Bar - PC	AKSS316P
6.0m	Alukap®-SS Low Profile Wall Bar - White	AKSS316W





Alukap®-SS: Low Profile Gable Bar

The Alukap®-SS Low Profile Gable Bar provides a perfect finish to the end bar of Alukap®-SS glazing. The simplicity of the down stand means that it works with any thickness of glazing.

Length	Alukap®-SS Low-Profile Gable Bar	Code
2.0m	Alukap®-SS Low Profile Gable Bar - Brown	AKSS347B
2.0m	Alukap®-SS Low Profile Gable Bar - PC	AKSS347P
2.0m	Alukap®-SS Low Profile Gable Bar - White	AKSS347W
2.4m	Alukap®-SS Low Profile Gable Bar - Brown	AKSS348B
2.4m	Alukap®-SS Low Profile Gable Bar - PC	AKSS348P
2.4m	Alukap®-SS Low Profile Gable Bar - White	AKSS348W
3.0m	Alukap®-SS Low Profile Gable Bar - Brown	AKSS350B
3.0m	Alukap®-SS Low Profile Gable Bar - PC	AKSS350P
3.0m	Alukap®-SS Low Profile Gable Bar - White	AKSS350W
4.8m	Alukap®-SS Low Profile Gable Bar - Brown	AKSS354B
4.8m	Alukap®-SS Low Profile Gable Bar - PC	AKSS354P
4.8m	Alukap®-SS Low Profile Gable Bar - White	AKSS354W
6.0m	Alukap®-SS Low Profile Gable Bar - Brown	AKSS356B
6.0m	Alukap®-SS Low Profile Gable Bar - PC	AKSS356P
6.0m	Alukap®-SS Low Profile Gable Bar - White	AKSS356W



Alukap®-SS: Top Wall Flashing

When flashing from a back wall onto a roof the use of a lead flashing on its own is prone to leaks and an unsightly finish. Now you can properly seal and flash the back of your lean to roof with our Alukap®-SS Top Wall Flashing with its unique foam gaskets! Manufactured from aluminium the Top Wall Flashing has an expected life-span of 20 plus years and will help stop any drips or leaks for many years, when installed correctly.



Length	Alukap®-SS Top Wall Flashing	Code
2.0m	Alukap®-SS Top Wall Flashing - Brown	AKSS702B
2.0m	Alukap®-SS Top Wall Flashing - PC	AKSS702PC
2.0m	Alukap®-SS Top Wall Flashing - White	AKSS702W
3.0m	Alukap®-SS Top Wall Flashing - Brown	AKSS703B
3.0m	Alukap®-SS Top Wall Flashing - PC	AKSS703PC
3.0m	Alukap®-SS Top Wall Flashing - White	AKSS703W
6.0m	Alukap®-SS Top Wall Flashing - Brown	AKSS706B
6.0m	Alukap®-SS Top Wall Flashing - PC	AKSS706PC
6.0m	Alukap®-SS Top Wall Flashing - White	AKSS706W




Alukap®-SS: High Span Bar

This High Span Alukap $^\circ$ -SS bar outperforms possibly every other bar on the market when it comes to self-supported spanning distances.

With a free-spanning capability between five and six meters this Alukap®-SS High Span bar system can be used to create much more usable spaces with less posts and other supports required.

Length	Alukap®-SS High Span Bar	Code
2.0m	Alukap®-SS High Span Bar - Brown	AKSS417B
2.0m	Alukap®-SS High Span Bar - PC	AKSS417P
2.0m	Alukap®-SS High Span Bar - White	AKSS417W
2.4m	Alukap®-SS High Span Bar - Brown	AKSS418B
2.4m	Alukap®-SS High Span Bar - PC	AKSS418P
2.4m	Alukap®-SS High Span Bar - White	AKSS418W
3.0m	Alukap®-SS High Span Bar - Brown	AKSS420B
3.0m	Alukap®-SS High Span Bar - PC	AKSS424P
3.0m	Alukap®-SS High Span Bar - White	AKSS426W
4.8m	Alukap®-SS High Span Bar - Brown	AKSS420B
4.8m	Alukap®-SS High Span Bar - PC	AKSS424P
4.8m	Alukap®-SS High Span Bar - White	AKSS426W
6.0m	Alukap®-SS High Span Bar - Brown	AKSS420B
6.0m	Alukap®-SS High Span Bar - PC	AKSS424P
6.0m	Alukap®-SS High Span Bar - White	AKSS426W



Alukap®-SS: High Span Wall Bar

The Alukap®-SS High Span Wall Bar provides a perfect finish where the glazing abuts a rising wall. The integral upstand provides an excellent waterproof connection for lead flashing or flash band to drop down over.

Length	Alukap®-SS High Span Wall Bar	Code
2.0m	Alukap®-SS High Span Wall Bar - Brown	AKSS507B
2.0m	Alukap®-SS High Span Wall Bar - PC	AKSS507P
2.0m	Alukap®-SS High Span Wall Bar - White	AKSS510W
2.4m	Alukap®-SS High Span Wall Bar - Brown	AKSS508B
2.4m	Alukap®-SS High Span Wall Bar - PC	AKSS507P
2.4m	Alukap®-SS High Span Wall Bar - White	AKSS510W
3.0m	Alukap®-SS High Span Wall Bar - Brown	AKSS510B
3.0m	Alukap®-SS High Span Wall Bar - PC	AKSS510P
3.0m	Alukap®-SS High Span Wall Bar - White	AKSS510W
4.8m	Alukap®-SS High Span Wall Bar - Brown	AKSS514B
4.8m	Alukap®-SS High Span Wall Bar - PC	AKSS514P
4.8m	Alukap®-SS High Span Wall Bar - White	AKSS514W
6.0m	Alukap®-SS High Span Wall Bar - Brown	AKSS516B
6.0m	Alukap®-SS High Span Wall Bar - PC	AKSS516P
6.0m	Alukap®-SS High Span Wall Bar - White	AKSS516W





Alukap®-SS: High Profile Gable Bar

The Alukap®-SS High Span Gable Bar provides a perfect finish to the end bar of Alukap®-SS glazing. The simplicity of the down stand means that it works with any thickness of glazing.

Length	Alukap®-SS High Span Gable Bar	Code
2.0m	Alukap®-SS High Span Gable Bar - Brown	AKSS547B
2.0m	Alukap®-SS High Span Gable Bar - PC	AKSS547P
2.0m	Alukap®-SS High Span Gable Bar - White	AKSS547W
2.4m	Alukap®-SS High Span Gable Bar - Brown	AKSS548B
2.4m	Alukap®-SS High Span Gable Bar - PC	AKSS548P
2.4m	Alukap®-SS High Span Gable Bar - White	AKSS548W
3.0m	Alukap®-SS High Span Gable Bar - Brown	AKSS550B
3.0m	Alukap®-SS High Span Gable Bar - PC	AKSS550P
3.0m	Alukap®-SS High Span Gable Bar - White	AKSS550W
4.8m	Alukap®-SS High Span Gable Bar - Brown	AKSS554B
4.8m	Alukap®-SS High Span Gable Bar - PC	AKSS554P
4.8m	Alukap®-SS High Span Gable Bar - White	AKSS554W
6.0m	Alukap®-SS High Span Gable Bar - Brown	AKSS556B
6.0m	Alukap®-SS High Span Gable Bar - PC	AKSS556P
6.0m	Alukap®-SS High Span Gable Bar - White	AKSS556W



Alukap®-SS: L-Cap Bars

There is an optional Alukap®-SS L-Cap for structures where draft and wind proofing are essential, however where the structure is open there is a cost saving to be made by omitting it.

Length	Alukap®-SS Low-Profile Cap	Code
2.0m	Alukap®-SS Low Profile Cap - Brown	AKSS227B
2.0m	Alukap®-SS Low Profile Cap - PC	AKSS227P
2.0m	Alukap®-SS Low Profile Cap - White	AKSS227W
3.0m	Alukap®-SS Low Profile Cap - Brown	AKSS230B
3.0m	Alukap®-SS Low Profile Cap - PC	AKSS230P
3.0m	Alukap®-SS Low Profile Cap - White	AKSS230W
4.8m	Alukap®-SS Low Profile Cap - Brown	AKSS234B
4.8m	Alukap®-SS Low Profile Cap - PC	AKSS234P
4.8m	Alukap®-SS Low Profile Cap - White	AKSS234W
6.0m	Alukap®-SS Low Profile Cap - Brown	AKSS236B
6.0m	Alukap®-SS Low Profile Cap - PC	AKSS236P
6.0m	Alukap®-SS Low Profile Cap - White	AKSS236W

Length	Alukap®-SS High Span Cap	Code
2.0m	Alukap®-SS High Span Cap - Brown	AKSS427B
2.0m	Alukap®-SS High Span Cap - PC	AKSS427P
2.0m	Alukap®-SS High Span Cap - White	AKSS427W
3.0m	Alukap®-SS High Span Cap - Brown	AKSS430B
3.0m	Alukap®-SS High Span Cap - PC	AKSS430P
3.0m	Alukap®-SS High Span Cap - White	AKSS430W
4.8m	Alukap®-SS High Span Cap - Brown	AKSS434B
4.8m	Alukap®-SS High Span Cap - PC	AKSS434P
4.8m	Alukap®-SS High Span Cap - White	AKSS434W
6.0m	Alukap®-SS High Span Cap - Brown	AKSS436B
6.0m	Alukap®-SS High Span Cap - PC	AKSS436P
6.0m	Alukap®-SS High Span Cap - White	AKSS436W





Alukap®-SS: Wall and Eaves Beam

The Alukap®-SS Eaves Beam provides a variable pitch solution to suit a wide range of required pitches. Manufactured using high quality powder-coated aluminium profiles this beam is designed with strength, aesthetics and longevity in mind.

The intersecting Alukap®-SS bars simply bolt in to the Alukap®-SS Eaves Beam with M6 stainless steel bolts provided, and the cover strip clicks in to place concealing the fixing points. The Alukap®-SS Eaves Beam also provides an installer-friendly deep flow Aluflow® Gutter fixing bracket locator to increase speed and accuracy during installation.

The Alukap®-SS Wall Plate can be bolted to a wall or similar structure to provide a robust and straight wall plate to glaze from and is designed to work with glazing pitches from 2.5 to 25 degrees.



Length	Alukap®-SS Wall and Eaves Beam	Code
2.0m	Alukap®-SS Wall & Eaves Beam - Brown	AKSS617B
2.0m	Alukap®-SS Wall & Eaves Beam - PC	AKSS617P
2.0m	Alukap®-SS Wall & Eaves Beam - White	AKSS617W
3.0m	Alukap®-SS Wall & Eaves Beam - Brown	AKSS620B
3.0m	Alukap®-SS Wall & Eaves Beam - PC	AKSS620P
3.0m	Alukap®-SS Wall & Eaves Beam - White	AKSS620W
4.8m	Alukap®-SS Wall & Eaves Beam - Brown	AKSS624B
4.8m	Alukap®-SS Wall & Eaves Beam - PC	AKSS624P
4.8m	Alukap®-SS Wall & Eaves Beam - White	AKSS624W
6.0m	Alukap®-SS Wall & Eaves Beam - Brown	AKSS626B
6.0m	Alukap®-SS Wall & Eaves Beam - PC	AKSS626P
6.0m	Alukap®-SS Wall & Eaves Beam - White	AKSS626W



Alukap®-SS: Canopy Posts

The Alukap®-SS Posts provide enhanced strength. The four-pronged brackets are bolted to a strong and firm base and the posts slots inside. Similarly the upper bracket is bolted to the underside of the Alukap®-SS Eaves Beam / Wall Plate, which then slots in to the top of the Alukap®-SS Post. A bolt is secured through the post, securing the brackets to the post from uplift. The nut and the head of the bolt should be fixed through the side of the post, so that they are concealed within the recessed side channels.

Length	Alukap®-SS Canopy Posts	Code
3.0m	Alukap®-SS Post and Bracket Kit - Brown	AKSS920B
3.0m	Alukap®-SS Post and Bracket Kit - PC	AKSS920P
3.0m	Alukap®-SS Post and Bracket Kit - White	AKSS920W







Alukap®-SS: Wall Plate and Eaves Beam Deductions

At the Alukap®-SS Wall Plate end, deduct 15mm from the top end of the glazing material to allow for expansion and contraction. The lead flashing from the wall should then come down and dress over this. On lower pitched roofs the flashing should be sealed on to the glazing with a compatible sealant in order to prevent water ingress in severe weather.

At the Alukap®-SS Eaves Beam end of the Alukap®-SS roof, you should ensure that the glazing extends beyond the face of the Alukap®-SS Eaves Beam by 30mm to allow the water to run off the roof in to the gutter.



Glazing 30mm over hang from end plate ALUKAP°-SS ALU**FLOW**

Eaves beam detail

heavier loading we recommend posts for additional support


Inasmuch as Clear Amber have no control over the circumstances in which our material may be used, or site specific parameters, we cannot guarantee that any particular results will be achieved. Users should carry out their own tests to determine the suitability of the material for their application. Installers should satisfy themselves that published permissible loadings and bar spacings for Alukap®-SS structures, together with any supporting posts, frames, or walls and fixings, are sufficient to provide adequate strength for the intended use and to meet regional loading requirements. Installers should also obtain their own site. Samples are readily available to users to test and verify the exact sizes according to their site requirements.




Alukap®-SS: Glazing Deductions

Glazing deduction guidelines are shown below for the Alukap®-SS bar system for Alukap®-SS Wall bars, Alukap®-SS standard/centre bars and Alukap®-SS Gable bars however, these may need to be amended depending on chosen glazing

materials and glazing centres. Samples are readily available to users to test and verify the exact sizes according to their site requirements.



Alukap®-SS: Suited to any Thickness or Type of Glazing



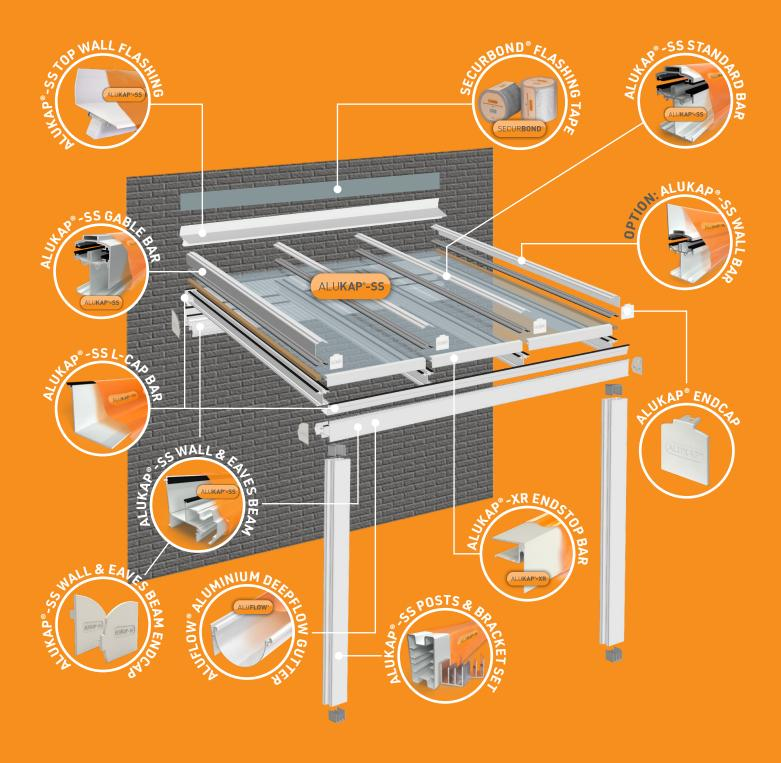


Axiome® Multiwall Glazing



Alukap®-SS: Typical Roof Component Assembly Example

ALUKAP®-SS Lean-to High and Low Span Projections



Refer to the *Alukap®-SS Installation Guide* brochure.



Alukap®-SS: Spanning

The following Alukap®-SS Spanning guides have been calculated by independent structural engineers and provide an excellent resource for specifying correct spans and bars specification depending of the estimated wind and snow loading requirements for the specific location. NOTE: loads are unfactored (i.e. do not include partial safety factors of 1.2 for wind or 1.33 for imposed).

These Alukap®-SS Spanning guides show the deflection of the bars at three given loads per linear metre for several different length options. There is a set for the three most common glazing options for both the Alukap®-SS Low Profile bar and also the Alukap®-SS High Span bar. Notwithstanding separate glazing sheet limitations these figures are the expected results when the bars are spaced at 1000mm centres, where force on one linear meter of bar equates to the same force for one square meter of structure.

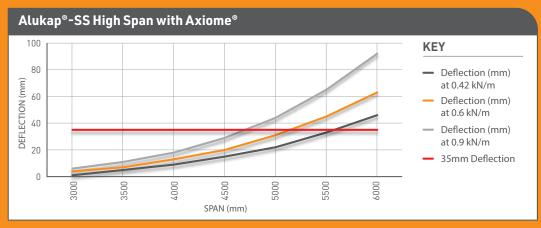
For most glazing sheets 1000mm width centres is normally too wide, however from these figures you can simply calculate your desired width and then check the width. For example, for a roof requiring 0.6kN of load, but where the Alukap®-SS bars are set at 700mm centres, you can take the 0.6kN load and divide by 1000mm width, then multiply back up by 700mm width and you will find the effective force on the actual Alukap®-SS bar is reduced to 0.42kN per linear meter: 0.6 / 1000 x 700 = 0.42. Therefore by reducing the glazing centres some incredible free span distances can be achieved.

Samples are available to users to test and verify the exact sizes according to their site requirements, and users should not rely on the data below, but have a site specific structural report created taking in to consideration all variants.

Alukap®-SS Spanning with Axiome®



Axiome® glazing sheets are the lightest weight option and allow the highest spanning distances. These charts provide a guide of spanning that can achieved for the Alukap®-SS Low Profile and Alukap®-SS High Profile bars using any thickness of Axiome® glazing sheets. also need to check what spanning the chosen Axiome® sheets can achieve themselves in conjunction with this data.





Alukap®-SS Spanning with 4mm Double Glazing

4mm Glass units are a common option for glazing and these charts provide a guide of spanning that can achieved for the Alukap®-SS Low Profile and Alukap®-SS High Profile bars. You also need to check with your glass supplier what spanning glass units can achieve in conjunction with this data.





Alukap®-SS Spanning with 6mm Double Glazing

Using 6mm Glass units is the most challenging due to the extra weight. These charts provide a guide of spanning that can achieved for the Alukap®-SS Low Profile and Alukap®-SS High Profile bars with 6mm double glazed sealed units. You also need to check with your glass supplier what spanning glass units can achieve in conjunction with this data.







Alukap®-SS: Eaves Beam Post Spacing

As always you should always consult a structural engineer and make sure you have your structure correctly set up depending on the location, exposure, pitch and several other site-specific factors. However we have set out some calculated figures to provide a rough guide of spacing between ALUKAP®-SS posts. For larger constructions, ALUKAP®-SS roofs can be further strengthened by many bespoke additions such as bracing, gallows brackets etc.

Alukap [®] -SS Eaves Beam Calculations				
Max Distance	Total Load: 0.6kN/m²	Total Load: 0.9kN/m²	Total Load: 1.2kN/m²	
Between Posts				
3m Projection	2.80m	2.47m	2.42m	
4.8m Projection	2.42m	2.10m	1.80m	
6.0m Projection	2.25m	1.85m	1.60m	

Alukap®-SS Disclaimer: These calculations are carried out in accordance with BS 8118 but are intended as a guide only. Inasmuch as Clear Amber have no control over the circumstances in which our material may be used, we can-not guarantee that any particular results will be achieved. Users should carry out their own tests and obtain structural engineer calculations as required to determine the suitability of the material for their application. Installers should satisfy themselves that published permissible loadings and bar spacing's for Alukap®-SS roofs and posts are sufficient to provide adequate strength for the intended use and to meet regional loading requirements.

Example diagram showing dimensions of an Alukap®-SS Glazing System





Alukap®-SS: Heritage Range

This standard palette of colours are designed to provide a core range of most popular colours that are frequently requested. By collating this suite of hues we are able to provide faster deliveries for your day-to-day requirements whilst still meeting the demands for a wider choice of matching profiles.

Other Bespoke Colours:

Alukap®-SS can be coloured to any RAL code, using our special coating process.



R

Click to view our full **RAL colour** options

WARNING: REGISTERED DESIGNS & PATENTS

The IP of the designs in this brochure are protected by internationally registered design rights. Many products are also protected with active or pending Patents. Clear Amber will not hesitate to take appropriate legal action if its rights in this respect are infringed.

© Copyright - Clear Amber Group Ltd - November 2023. No part of this publication may be copied, reproduced, scanned, or stored in any electronic database, whether in whole or in part, in any form or by any means, without permission in writing from Clear Amber. Clear Amber will not hesitate to take appropriate legal action if its rights in this respect are infringed.

Inasmuch as Clear Amber have no control over the circumstances in which our material may be used, or site specific parameters, we cannot guarantee that any particular results will be achieved. Users should carry out their own tests to determine the suitability of the material for their application. Installers should satisfy themselves that published permissible loadings and bar spacings for Alukap*-SS structures, together with any supporting posts, frames, or walls and fixings, are sufficient to provide adequate strength for the intended use and to meet regional loading requirements. Installers should also obtain their own job-specific structural engineer's report for their individual site. Samples are readily available to users to test and verify the exact sizes according to their site requirements.

ALUKAP®-SS | TG | V8.04 | 11-23

